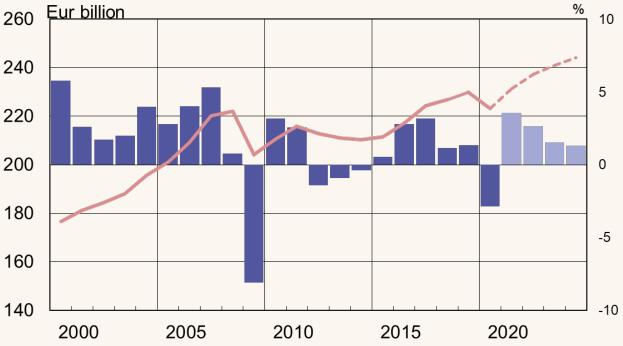


The Finnish economy has recovered from the pandemic

Real GDP

- % change on previous year (right-hand scale)
- —At base year (2015) prices (left-hand scale)



Sources: Statistics Finland and Bank of Finland.

17.12.2021
© Bank of Finland
38284@KokonaistuotannonMäärä (E)



No recovery in the rate of business investment

Volume of business fixed investment* (left-hand scale)
Rate of business fixed investment** (right-hand scale)



Sources: Statistics Finland and calculations by the Bank of Finland.

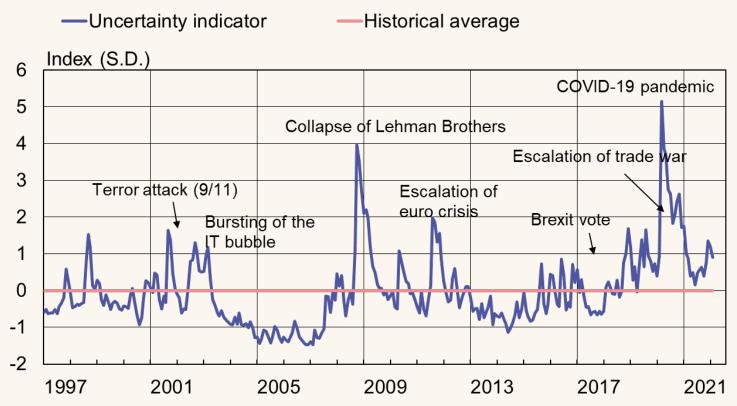
bofbulletin.fi 33987@Inv Plots



^{*}Volume of private investment, excl. residential construction.

^{**}Value of business fixed investment relative to GDP.

Recent years characterized by waves of uncertainty



The index reflects the normalised uncertainty indicator formed based on the VIX index and the global EPU index. The value of the index indicates how many standard deviations above or below its historical average the indicator is.

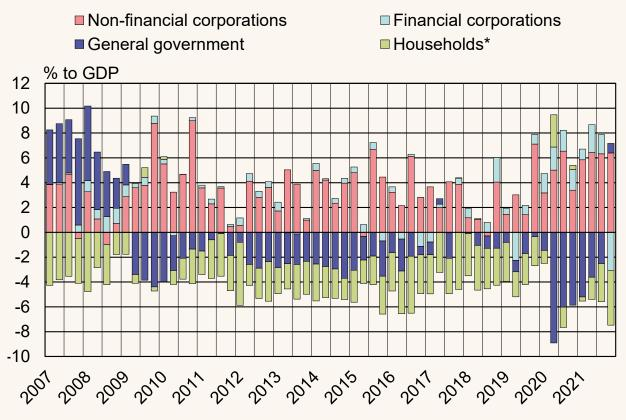
Sources: Bloomberg and calculations by the Bank of Finland.

14.3.2022 39487@Kuvio_Riskifaktori_eng



The financial position of non-financial corporations remains strong

Sectoral net lending, % to GDP

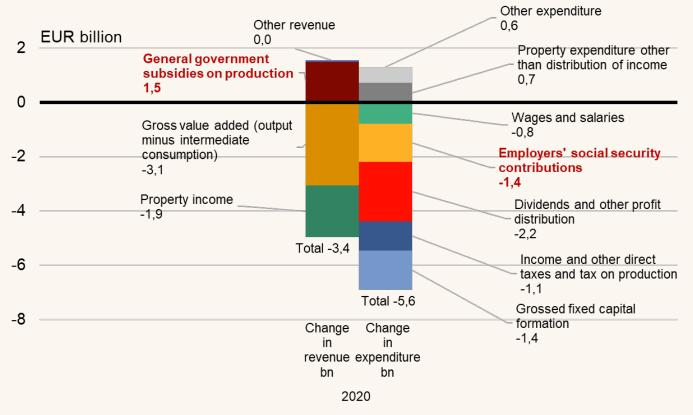


39997@Rahoitusiäämä sektoreittai EN

Source: Statistics Finland and calculations by the Bank of Finland.
Seasonally and calendar adjusted data. *In the figure, the household sector comprises also non-profit institutions serving households.



Changes in revenue and expenditure of non-financial corporations from 2019 to 2020



39863@Yritykset_tulomeno_muutokset_EN
Sources: Statistics Finland and calculations by the Bank of Finland.
Revenue and expenditure of non-financial corporations at basic prices according to the national accounts



Finnish views on joining NATO have changed

